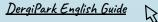


# My Researches







#### What is my research?



You can create a **Research** title in order to systematically manage the resources you have used in your research. You can add your sources to the research you have created. So you can have easy access to your resources.





### How is my research used?

My Researches	
	+ Create Research
To systematically manage resources related to your research topic, you can define a topic using the "Create Research" option and add your resources under these to Information, please click here.	opics. For more

To create research, click on My <u>Research</u>>><u>Create Research</u> button in your user panel. Then fill the name of your research and save it.

reate Research	🛆 = My Researches - Create Research
Title *	
Test Research	

Dergi	Park KADEMİK		
My Researches → My Researches	thes rces related to your research topic, you can define a topic using t	he "Create Research" option and add your resources under	+ Create Research
Information, please click <b>here.</b> Research Name	Created Date	Number of Item	
Test Research Click on the "Research	Jun 28, 2022, 4:38:42 PM h name" you created or the "Show" o	0	<ul> <li>Show</li> <li>Edit</li> <li>Delete</li> </ul>





# You can add links/resources to your research in 3 different ways.

Test Research 🖉 - My Researches - Links	LINKS	DERGIPARK ARTICLES
Links	Click to Install DergiPark Chrome Extension	+ Add Link
Vou can add, view and manage Links related to your research topic. For more information, please click here.		

- 1. Adding Links/Resources Via Chrome Extension
- 2. Manual Linking/Adding Resources
- 3. Adding Articles Published in DergiPark



Links



Click to Install DergiPark Chrome Extension

0

## 1. Adding links/resources via Chrome extension

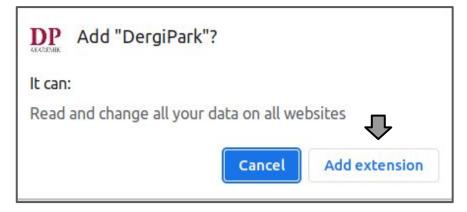
On the page you created, click on the "<u>Click to Install DergiPark Chrome Extension</u>" button.

Then click on the "Add to Chrome" option on the new page that opens.

Home > Extens	ions > DergiPark					
	rgiPark ★★★ ○ ①   Develop	per Tools   11 users			$\Longrightarrow$	Add to Chrome
	Overview	Privacy practices	Reviews	Support	Related	

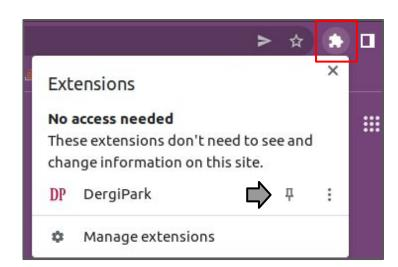






When you click on the "Add extension" option, the icon will appear in the upper right part of the Chrome window.

Note: In order to use the DergiPark extension more easily, you can pin the extension when you click on the add-on.







Then, by switching to any page, you can continue your research and include the pages you want to use in your resources with the DergiPark extension. For this, click on the DergiPark extension. You can add resources with two options in the drop-down box.

- 1. Adding to your existing research
- 2. Creating new research

You can view the links you saved with the DergiPark extension in bulk under the research you created on the My Research page.

dergipark.org.tr/en/pub	/dptest/issue/26001/329307				@ < ☆	DP 🆈
	hosted by Dergi Park		▲ 46 English ∽	DP	Elif Çağla DEL	
	Journe	al of DergiPark Test		Add To Research		
	RESEARCH ARTICLE	EN TR	ARTICLE FILES	+ Test Researc	ch	
	DF PDF	Mendeley 🛤 EndNote 🖪 BibTex 🤧 Cite	– Full Text	俞		
	☆ Test Article la Year 2013, Volume 1, Issue 3, 1 - 12, 27.11.2013		∞ 177 ⊻ 115			
	Test VAZAR 🔊		- Journal Homepage			
	Abstract		Archive			
	Lorem Ipsum is simply dummy text of the printing and typesetting industry. Lorem ever since the 1500s, when an unknown printer took a galley of type and scramble	The second	- Volume: 1 issue: 1	C	Go To Researche	s





You can access the links of the relevant pages you have saved through the DergiPark extension by clicking on the research title.

You can go to the relevant pages by clicking on the title of your links or by clicking the Show option.

Test Research 📄 🍙 - My Researches - Links		LINKS DERGIPARK ARTICLES
Links	0	Click to Install DergiPark Chrome Extent
✓ You can add, view and manage Links related to your re	esearch topic. For more information, please click <b>here.</b>	
Title		Created D show
Journal of DergiPark Test » Submission » Test Article	https://dergipark.org.tr/en/pub/dptest/issue/26001/3293	307 Jun 29, 202 Edit Delete





## 2. Manual Linking/Adding Resources



You can add your resources to your research without installing a Chrome extension. For this, you can click on the research you created and use the "Add Link" option. You can save by adding the title and link of your source on the page that opens.

Test Research 🌐 + My Researches + Test Research + New Link	
New Link	
Title *	
Journal of DergiPark Test	
Content *	
https://dergipark.org.tr/en/pub/dptest/issue/26001/329307	
	🗸 Save





You can access the page links you have added by clicking on your research title.

Test Research 🛛 🖾 • My Research	ches = Links	LINKS	DERGIPARK ARTICLES
Successfully created.		Î	
Links		Click to Install DergiPark Chrome Extension	+ Add Link
✓ You can add, vlew and manage	e Links related to your research topic. For more information, please c	lick here.	
		<b>二 三</b>	
Title		Created Date	¢
Journal of DergiPark Test	https://dergipark.org.tr/en/pub/dptest/issue/26001/32930	Jun 29, 2022, 3:36:16 PM	-





When you click on the title of the link you have added or the Show option, you can switch to the relevant page.

dergipark.org.tr/en/pub/d	ptest/issue/26001/329307	
h	DergiPark	🜲 46 🛛 English 🗸
	Journal of DergiPark Test	
	RESEARCH ARTICLE EN TR	ARTICLE FILES
	PDF Mendeley EndNote B BibTex 37 Cite	- Full Text
	☆ Test Article © Year 2013, Volume 1, Issue 3, 1 – 12, 27.11.2013	@•177 <u>↓</u> ⊺
	Test YAZAR 📀	<ul> <li>Journal Homepage</li> </ul>
	Abstract	Archive
	Lorem Ipsum is simply dummy text of the printing and typesetting industry. Lorem Ipsum has been the industry's standard dummy text ever since the 1500s, when an unknown printer took a galley of type and scrambled it to make a type specimen book. It has survived not	- Volume: Lissue: 1





## 3. Adding Articles Published in DergiPark

To add the articles published in DergiPark to your research, click on the star icon next to the article title.

	Journal of DergiPark Test	
CH ARTICLE	EN TR	
E.	Mendeley 👪 EndNote 🔒 BibTex 👥 Cite	Ţ
<b>Test Article</b> ear 2013, Volume 1, Issue 3, 1 – 12, 27.11.2013		Test Article
YAZAR 🤣		🖻 Year 2013, Volume 1, Issue 3, 1 - 12, 27.11.2013
stract		Test YAZAR 📀
rem Ipsum is simply dummy text of the printing and typesetting	industry. Lorem Ipsum has been the industry's standard dummy text	
er since the 1500s, when an unknown printer took a galley of typ	e and scrambled it to make a type specimen book. It has survived not	
y five centuries, but also the leap into electronic typesetting, re	maining essentially unchanged. It was popularised in the 1960s with the	
lease of Letraset sheets containing Lorem Ipsum passages, and	more recently with desktop publishing software like Aldus PageMaker	
ncluding versions of Lorem Ipsum.		







You can add an article to your research with two options in the drop-down box.

- 1. Adding to your existing research
- 2. Creating new research





To view the article you have added to your research, you can click on the title of the article or the Show option from the "DergiPark Articles" tab.

Test Research 📋 🖨	My Researches - DerglPark Articles			LINKS DERGIPARK ARTICLE	S
DergiPark Articles				Î	
✓ You can view and r	manage the DergiPark articles you have added. For	more information, please click <b>here.</b>			
Title	Journal Name	÷	Created Date	÷	
Test Article	DergiPark Test Dergisi		Jun 29, 2022, 4:08:35 PM		



#### Thus, you can collect your resources in DergiPark to use in your research and access them whenever you want.

We wish you good luck in your research and work...

